# 2022 Analysis of Bed Sediments in Central Puget Sound, WA with a Focus on Mapping the Toxic Dinoflagellate Alexandrium catenella

Eva Marino Contributors: Quan Ta, Degan Hussein Mentor: Julie Masura



### Introduction

Alexandrium catenella blooms produce a toxin that accumulates in shellfish, potentially producing shellfish paralytic poisoning (Greengrove et al. 2012). Monitoring the concentration and distribution of the dormant cysts to alert the public as to health risk. The purpose of this project is to continue the determine a baseline to establish long-term trends in Puget Sound's Main Basin & Quartermaster Harbor. Alexandrium previously found in Quartermaster Harbor.

# Methods

- Bed sediment was collected by King County's Marine Monitoring Program from various locations in the Puget Sound around King County.
- Samples were processed using the modified Yamaguchi et al. 1995 method.
- **Diluting:** 5ml of sediment to 1:5 with filtered sea water (FSW)
- Sonicating: removes excess sediment
- Sieving:  $20 \mu m 90 \mu m$  sieves
- Preserving: preserves using formalin
- **Etching:** etches with methanol, makes cysts more visible from surrounding
- Staining: stains using primulin, makes cysts green under microscope
- Microscopy: view with epifluorescence compound microscope

# Results

- Alexandrium cysts only found at Central and Inner Quartermaster Harbor (Figure 2,3)
- No *Alexandrium* cysts were found at other stations.

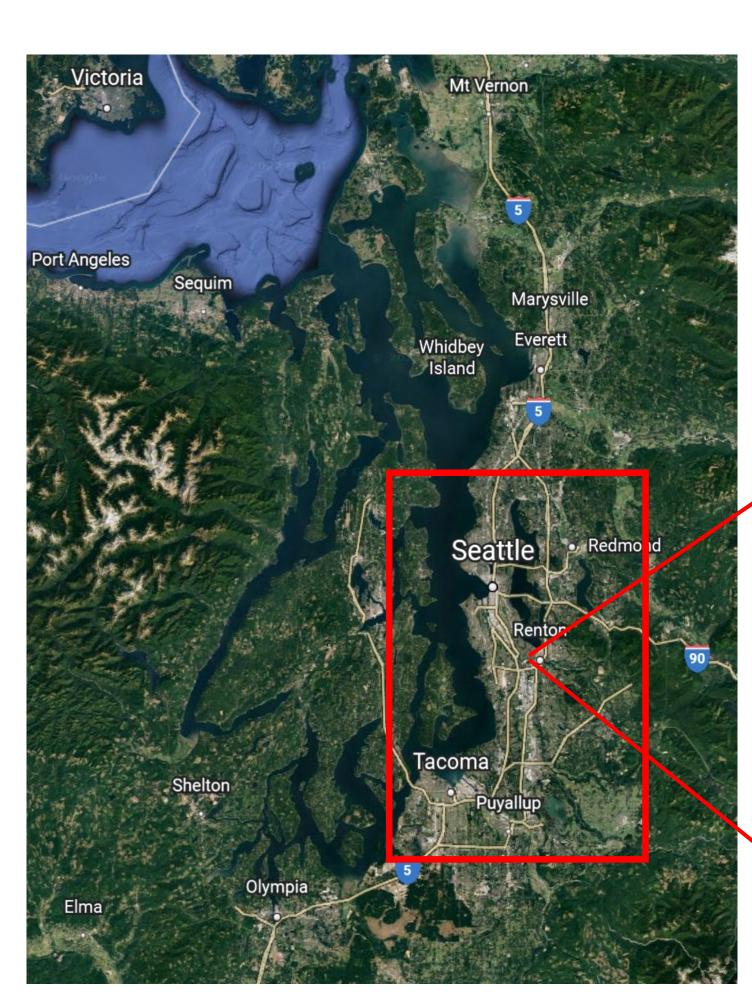



Figure 1 : Satellite image of Puget Sound captured using Google Earth.



Left: Filtered sea water (FSW) was added to a 15mL centrifuge tube sample. Right: The processed sample was analyzed under an epifluorescence microscope.

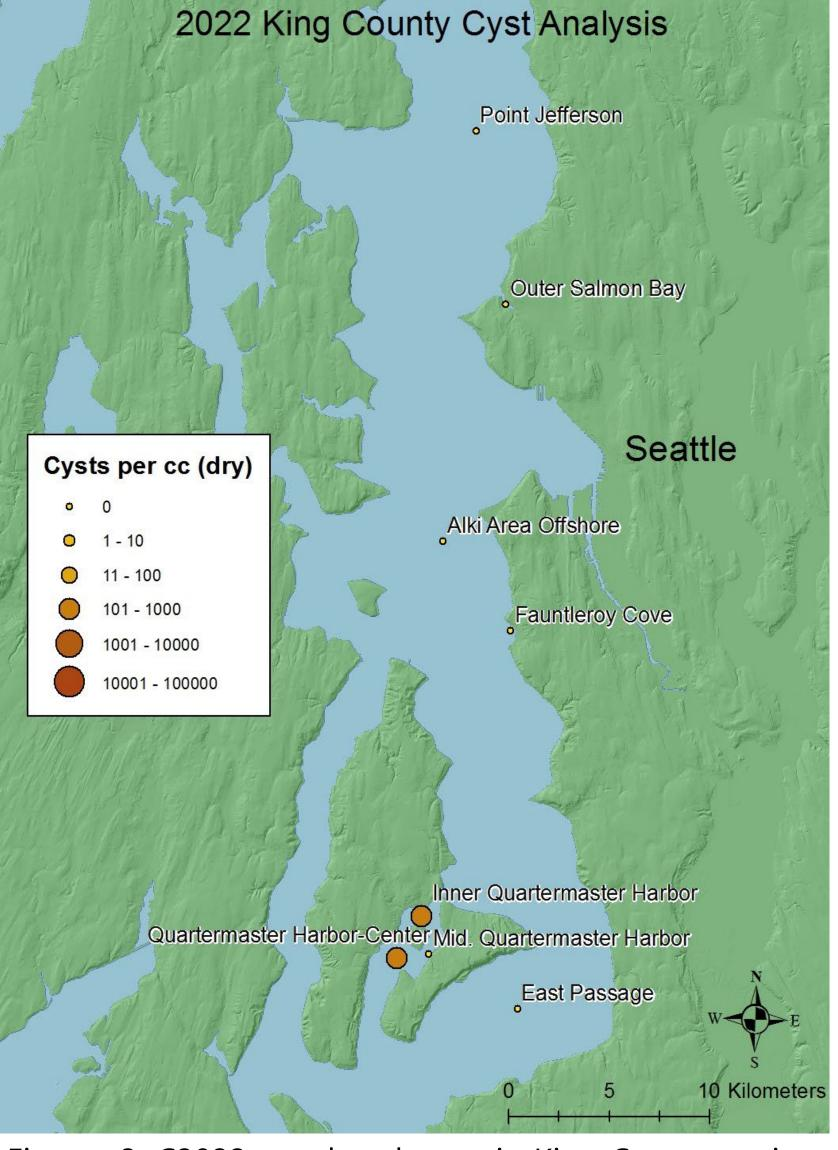


Figure 2: C2022 yst abundances in King County region (dry sediment). The dry measurement describes the number of cysts in the solids, omitting water fraction.



Figure 3: 2022 Cyst abundances in King County region (wet sediment). The wet measurement describes the spatial distribution of the cysts.

# **QUICK FACTS**

- Alexandrium catenella is a dinoflagellate with two life phases a dormant stage in bed sediment and a vegetative swimming stage.
- Alexandrium can produce paralytic shellfish toxins (PSTs) – which has potential to harm humans when consuming.
- Resting cysts are mapped to determine next season's potential for harmful algae bloom occurrence.
- Quartermaster Harbor is the only location with Alexandrium cysts for this study.



### Discussion

- Figures 2 and 3 show that the cyst abundances in Central Quartermaster Harbor and Inner Quartermaster were high compared to other stations.
- This is in line with the data from previous research (Masura et al. 2021; Greengrove et al. 2012).
- Possible errors that could affect cyst counts.
  - Samples were collected during Spring/ Summer. High temperatures and increased nutrient availability can cause excystment into vegetative cells. Less cysts in bed sediments to count.

### Conclusion

- The presence of Alexandrium implies
  Quartermaster Harbor should continue to be monitored.
- Monitoring Alexandrium is important for officials to inform the public of potential environmental threats.

## References

